Signal Rate Inference for Multi-dimensional Faust

Yann Orlarey¹, Pierre Jouvelot²

¹Grame, France ²MINES ParisTech, PSL Research University, France

May 30, 2016

If Faust, a functional domain-specific language dedicated to audio signal processing, is usually viewed as a formalism for combining *signal processors*, which are expressions mapping input signals to output signals, we provide here a formal, lower-level semantics for Faust based on *signals* instead. In addition to its interest in understanding the inner workings of the Faust compiler, which heavily uses symbolic evaluation of signal expressions, this approach turns out to be useful when introducing a language extension targeting multi-rate and multi-dimensional (array-valued) processing.

We describe a signal-level, type-based semantic framework for a multirate version of Faust supporting array-valued samples, including (1) syntax and semantics for (recursive) signals, (2) type and, more interestingly, rational rate static semantics and (3) a new rate inference algorithm, together with its soundness and (relative) completeness theorems. Preliminary experiments in a prototype implementation of this extension in the Faust compiler are underway.

1 Introduction

Faust [13] is a domain specific language (DSL) for real-time signal processing applications, in particular real-time audio processing. It is based on a few core foundational principles.

Real-time signal processing. Because of its real-time target, Faust is focused on the specification and efficient implementation of programs based on causal computations, with bounded memory and CPU footprints, and minimal latency.

Simple well-defined formal semantics. Faust is not intended to model the internal behavior of systems or circuits. The only "interesting" semantics in is the one that can observed from the outside, that is of a continuous function that maps a tuple of time-dependant input signals to a tuple of output signals.

High-level specification. Faust is designed to be a high-level specification language rather than an implementation language. A key design choice is to make a clear separation between the users' role, in charge of specifications, and the role of the compiler, in charge of implementing them. The way the user writes a Faust program should not matter; only its meaning should count. Ideally two different Faust programs with the same mathematical meaning should result in the same implementation¹.

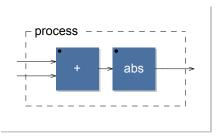
Functional approach. Functional programming provides Faust with a high level of modularity, both to compose and understand Faust programs. Moreover it offers a very natural framework for signal processing. Periodically-sampled digital signals can be modeled as functions of time. Signal processors, which are Faust primary constituants, are second-order functions operating on signals. Faust block-diagram algebra is a set of third-order composition operations on signal processors. Finally, user-defined functions are higher-order functions on block-diagram expressions.

The current version of Faust is monorate: all signals are isomorphic to functions mappings integers (clock ticks) to (scalar) sample values. In [8], an extension to Faust able to handle both different clocks and multi-dimensional samples has been proposed: these clocks are rational rates which interact with the size of the array-valued samples. When building a signal of vectors of size n from a signal of rate r carrying scalar, integer say, samples, one gets a signal operating at rate r/n; conversely, serializing a signal of rate r carrying samples that are vectors of size n, the resulting signal has a rate rn. The overall purpose of this paper is to describe how this framework can be handled within the Faust compiling infrastructure, while maintaining the general design principles sketched above.

To fulfill its ambitious goals, the Faust compiler uses intricate optimization techniques based on a blend of symbolic evaluation and abstract interpretation approaches. Instead of using Faust signal processors directly as

 $^{^{1}}$ Such a requirement is obviously undecidable in general, but this does not preclude the Faust compiler from making its best effort to attain it.

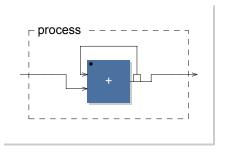
its core data structure to compile user code, it uses an intermediate representation (Faust IR) based on signal expressions. Basically, a Faust signal processor is first converted to a tuple of signal expressions during a phase of symbolic propagation performed in the compiler front-end. For example, the signal processor



process = + : abs

expects two (the arity of +) inputs, sums them and feeds the result (via the combinator :) to the absolute value signal processor. This Faust signal processor expression is converted into the Faust IR signal expression $\langle abs(I_0+I_1)\rangle$ after propagating the tuple of input signals $\langle I_0,I_1\rangle;$ as explained below, input signals are members of the dedicated domain I of identifiers.

New tuples X of signal identifiers X_i are introduced, together with their definitions D(X) as tuples of signal expressions, when $\tilde{\ }$ -recursive expressions occur in Faust. For instance, the signal processor



process = + ~ _

both outputs a signal S and feeds back (via the _ identity signal processor) this same S, after a one-sample delay, as the first argument of the + signal processor. This signal processor expression is converted to the signal expression X_0 , together with the binding $D(X) = \langle X_0@1 + I_0 \rangle$ where $X = \langle X_0 \rangle$,

after propagating the tuple of input signals $\langle I_0 \rangle$. A more complex example, introducing vector features, is given, in a graphical representation actually generated by the Faust compiler, in Figure 2.

In this paper, we provide the following contributions:

- a formal definition of Faust IR, extended to handle the multi-rate framework proposed in [8];
- a new definition of multi-rate signals, based on a rational model of its clocking mechanism;
- a rate inference algorithm, for which both soundness and (relative) completeness theorems are specified and proven;
- a prototype implementation of this algorithm in a experimental multirate version of Faust.

In Section 2, we describe a proposal for multi-rate signals that use rational clocks. A multi-rate Faust IR based on typed and rated signals is introduced in Section 3, together with a clocked semantics and a Rate Subject Reduction property. We provide a set of type and rating rules adapted to multi-rate signals in Section 4 for which we state a (value) Subject Reduction property. The core of the paper is Section 5 where we describe our new rate inference algorithm, together with its soundness and (relative) completeness theorems. We briefly report on the related work in Section 6 and discuss possible future work in Section 7 before concluding.

2 Multi-rate, multi-dimensional signals

Here we are interested in *periodically-sampled*, *multi-dimensional* signals. We consider sampled signals as approximations of continuous signals, and we want to express signals sampled at various rates, but also signals with multi-dimensional sample values (that is not only signals of numbers, but also signals of fixed-size vectors of numbers, fixed-size vectors of fix-size vectors of numbers, etc.).

In the following paragraphs we will define more precisely the notions of *time*, *sample value* and *signal* we are interested in.

2.1 Signal

We can define a multi-rate, multi-dimensional signal as a function from a periodic time domain \mathbb{T}_r (see next section) to a set of multi-dimensional

sample values V extended with a distinguished zero value noted 0_V (see Section 2.2.1 below for an explanation).

Definition 1 (Multi-rate, multi-dimensions signals). A multi-rate, multi-dimensional signal s is a function of time, from a periodic time domain \mathbb{T}_r to a set of multi-dimensional sample values V or 0_V :

$$s: \mathbb{T}_r \to \mathsf{V} \cup \{0_\mathsf{V}\}$$
.

Definition 2 (Simplified notation). To simplify the notation of signal types we will use the following abbreviation:

$$\mathsf{V}^r = \mathbb{T}_r \to \mathsf{V} \cup \{0_\mathsf{V}\} \ .$$

Sample values in V can be numbers (integers or floating-points) or fixedsize vectors of samples. These values are structurally typed, with a type in the domain T (see Section 4). Moreover numbers can be restricted to belong to an interval [l, h], where l and h are either integers or reals depending of the considered type.

2.2 Periodic time domain

In order to capture the idea of a sampled signal with a specific sampling rate we introduce the concept of periodic time domain, notated \mathbb{T}_r . The idea is to "sample" the continuous time domain \mathbb{R} with a periodicity represented by a rate r.

Definition 3 (Periodic time domain). The periodic time domain \mathbb{T}_r is the set of values corresponding to the periodic r-sampling of the continuous time domain \mathbb{R} , i.e.,:

$$\mathbb{T}_r = \{ \frac{i}{r} \mid i \in \mathbb{Z} \}, r \in \mathbb{Q}^* .$$

Here are some examples of time domains:

$$\mathbb{T}_1 = \{\dots, -2, -1, 0, 1, 2, \dots\};$$

$$\mathbb{T}_2 = \{\dots, -1, -0.5, 0, 0.5, 1, \dots\};$$

$$\mathbb{T}_{1/3} = \{\dots, -6, -3, 0, 3, 6, \dots\}.$$

Time domains have the following properties, for all $r \in \mathbb{Q}^*$ and $n \in \mathbb{N}^*$:

$$\mathbb{T}_r = \mathbb{T}_{-r} ;$$

$$\mathbb{T}_r \subseteq \mathbb{T}_{nr} ;$$

$$0 \in \mathbb{T}_r .$$

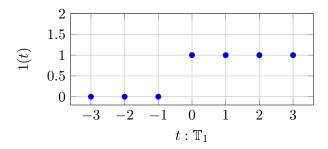


Figure 1: Constant signal 1: $int[1,1]^1$

2.2.1 Negative time

The values of signals are usually needed starting from time 0. But to take into account *delay operations*, negative times are always mapped to zeros. In operational terms, this corresponds to assuming that all delay lines are signals initialized with 0s.

Definition 4 (Negative time). The value of a signal $s: V^r$ is always 0_V when t < 0:

$$\forall t: \mathbb{T}_r, \ t < 0 \implies s(t) = 0_{\mathsf{V}}.$$

2.2.2 Constant signal

Because of Definition 4, a constant signal is usually not constant on its whole time domain, but only on its positive half. For example, for 1: $\mathbf{int}[1,1]^1$ and $t \geq 0$, we have $\mathbf{1}(t) = 1$, but, if t < 0, one has $\mathbf{1}(t) = 0_{\mathbb{N}}$ (see Figure 1).

Definition 5 (Constant signal). A signal $s: \mathbb{T}^r$ is constant iff

$$\forall t_1, t_2 \in \mathbb{T}_r, \ t_1 \geq 0 \text{ and } t_2 \geq 0 \implies s(t_1) = s(t_2)$$
.

3 Signal expressions

This section introduces the language of signal expressions that form the basis of Faust IR. We describe its syntax, semantics, including its new multi-rate and multi-dimensional features.

3.1 Syntax

Definition 6 (Signal expression). A signal expression (E, D) in S, resulting from the phase of symbolic propagation, is defined by the following abstract syntax:

$$E \in S ::= k \mid f \mid I_n \mid X_i$$
$$\mid E_1 \star E_2 \mid E_1 @ E_2 \mid E \uparrow^n \mid E \downarrow_n$$
$$\mid \mathbf{v}(E, n) \mid \mathbf{s}(E) \mid E_1 \# E_2 \mid E_1[E_2]$$
(1)

where all recursively-defined tuple lists of identifiers $X = \langle X_0 \dots X_{n-1} \rangle$ are bound in D, such that:

$$D(X) = \langle E_0 E_1 \dots E_{n-1} \rangle \tag{2}$$

for some number $n \in \mathbb{N}^+$ of recursively-defining expressions E_i .

In the previous definition, we assume that:

- $k : int[k, k]^1$ is a constant integer signal;
- $f : \mathsf{float}[f, f]^1$ is a constant float signal;
- I_n represents an external input signal;
- X_i , with $D(X) = \langle E_0 E_1 \dots E_{n-1} \rangle$, represents the signal E_i of a group of mutually recursive signals;
- $E_1 \star E_2$ is a generic numerical operation on two signals;
- $E_1@E_2$ is a variable delay operation;
- $E \uparrow^n$ is an up-sampling by a factor $n \in \mathbb{N}^+$;
- $E \downarrow_n$ is a down sampling by a factor $n \in \mathbb{N}^+$;
- $\mathbf{v}(E, n)$ is a vectorization operation of size $n \in \mathbb{N}^+$;
- $\mathbf{s}(E)$ is a serialization of a vector signal;
- $E_1 \# E_2$ is a concatenation of two vectors;
- $E_1[E_2]$ is an access to the element of index E_2 of the vector-valued signal E_1 .

As can be noticed, even though signal expressions can be recursive, the language S is in fact closer to Kleene's primitive recursive functions [9] or recurrence equations than to a standard functional programming language. In fact, Faust functional status is mostly embedded in its higher-level, macro subsystem; all higher-order expressions expressed there are evaluated, at compile time, to generate signal expressions in S, which are studied in this paper.

3.2 Semantics

We assume that all expressions are decorated with a rate information $E^{(r)}$; how to get this information is the main purpose of this paper and is explained below.

We define the semantics $\mathbb{S}_a(E^{(r)}, D)$ of a signal expression E of rate r with recursive definitions D (we omit D when not needed in the equations below) via a higher-order function from an input environment a, mapping input identifiers to signals, and a positive time in \mathbb{T}_r to values² in some $V'_{\perp_{V'}}$, with $V' = V \cup \{0_V\}$; as mentioned above, all signal samples for negative times in \mathbb{T}_r have the appropriate 0_V value.

The denotational semantics of a signal expression $E^{(r)}$ based on rational clocks is defined as

$$\lambda t. \mathbb{S}_a(E^{(r)})t$$
, if $t \in \mathbb{T}_r$, and \perp_{V} otherwise,

where S is defined as

$$\begin{array}{rcl} \mathbb{S}_{a}(k)t & = & k \\ \mathbb{S}_{a}(f)t & = & f \\ \mathbb{S}_{a}(I_{n}) & = & a(I_{n}) \\ \mathbb{S}_{a}(X_{i},D)t & = & \mathbb{S}_{a}(\pi_{i}(D(X)))t \\ \mathbb{S}_{a}(E_{1}+E_{2})t & = & s_{1}(t)+s_{2}(t) \\ \mathbb{S}_{a}(E_{1}@E_{2})t & = & s_{1}(t-s_{2}(t)/r) \end{array}$$

where we note $s_i(t) = \mathbb{S}_a(E_i^{(r_i)})t$ and π_i is the *i*-th projection operator on

lists. The multi-dimensional-specific features are defined as

```
S_{a}(E_{1} \uparrow^{n})t = s_{1}(\lfloor tr_{1} \rfloor / r_{1}) 

S_{a}(\mathbf{s}(E_{1}))t = s_{1}(\lfloor tr_{1} \rfloor / r_{1})[\operatorname{mod}(rt, n)] 

S_{a}(E_{1} \downarrow_{n})t = s_{1}(t) 

S_{a}(\mathbf{v}(E_{1}, n))t = [s_{1}(t - (n - 1) / r_{1}), ..., s_{1}(t - 1 / r_{1}), s_{1}(t)] 

S_{a}(E_{1} \# E_{2})t = s_{1}(t) \# s_{2}(t) 

S_{a}(E_{1}[E_{2}])t = s_{1}(t)[s_{2}(t)]
```

3.3 Discussion

There are a couple of unusual features in the semantics we just introduced. First, note that the recursive signals as defined here are non-causal: nothing prevents meaningless expressions (E, D) such as $(\langle X_0 \rangle, \bot[X \to \langle X_0 + 1 \rangle])$. In practice, the Faust compiler always adds an explicit 1-sample delay in recursive definitions, yielding expressions such as $\langle X_0 \rangle, \bot[X \to \langle (X_0@1) + 1 \rangle])$. Figure 2 provides an example of the introduction of these explicit delays on feedbacks, on a different example. In the sequel, we will always assume that signal expressions are syntactically causal, along the scheme just presented.

Second, the creation of vectors via the vectorize v construct is designed to minimize latency, a key issue in audio processing. In Faust multi rate, compiled to the signal language presented here, as soon as a single input sample is available, it is padded with 0s and an almost empty vector is output. The vectorize construct semantics is illustrated in Figure 3 (some information regarding a possible implementation of vector operations is provided in Figure 4). This unusual initialization process is designed to ensure the following properties.

Proposition 7 (Vector Commutation Properties). The signal semantics \mathbb{S} ensures that:

```
• vectorize(n):serialize = @(n-1);
```

Finally, the upsampling operation does not introduce 0-padding as is often done in the literature. As described above, our model keeps the sample value constant between each time tick. Informally, we view the up- and down-sampling operations as performing "focus-varying" approximations over an (ideal) continuous function representing the "actual" signal, viewed as the

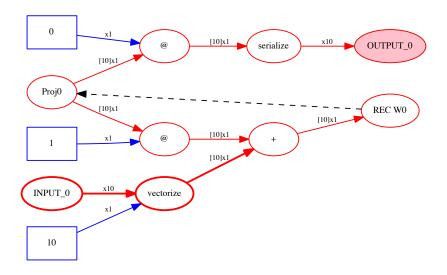


Figure 2: process = vectorize(10,_) : +~_ : serialize;



Figure 3: Vectorization by 3

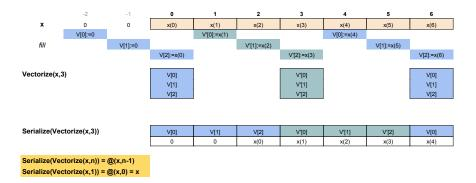


Figure 4: How vectorize is implemented

limit of a family of step functions, i.e., constant over intervals. Performing upsampling this way has the advantage, as we will see, of keeping the upsampled types tight, without having to performing a least upper bound operation with a zero type to accommodate for 0-padding.

4 Typing rules

Types and rates of signal expressions are defined by a set of rules $\Gamma \vdash (E, D)$: T^r indicating how to compute the type T^r of a signal expression E with recursive definitions D according to a signal type environment Γ storing type hypothesis for each input and recursive signal.

4.1 Types

Definition 8 (Sample types). The type domain T for sample values is defined recursively by the following syntax:

$$\mathsf{T} ::= \mathsf{int}[l,h] \mid \mathsf{float}[l,h] \mid [n] \mathsf{T} \ ,$$

where, informally, types denote the set of values they abstract.

Signals are associated to types derived from the type of their sample values. We note T^r the type of a signal that maps the time domain T_r to sample values of type T . This way, a signal in V^r has type T^r .

Definition 9 (Type model). Each sample type T is associated to the set of values M(T) it denotes, defined inductively as:

- $\{n \in \mathbb{Z} \mid l \le n \le h\}$, if $\mathsf{T} = \mathsf{int}[l,h]$;
- $\{r \in \mathbb{R} \mid l \le r \le h\}$, if $T = \mathsf{float}[l, h]$;
- $\{(v_0,...,v_n) \mid v_i \in \mathbb{M}(\mathsf{T}_1)\}$, if $\mathsf{T} = [n]\mathsf{T}_1$, i.e., the set of fixed-size vectors of n > 0 elements in $\mathbb{M}(\mathsf{T}_1)$.

Note that our interval calculus does not allow for undefined values to occur. It is customary in other languages to assume that a type does not preclude the appearance of undefined values (denoted by the \bot_V symbol in the language semantics above). Our type system is designed to ensure, at compile time, that such "values" cannot occur in an actual well-typed signal expression; the function it denotes is always total. For instance, a signal expression trying to perform a division operation with a signal of divisors of sample type int[-2, 2] will be rejected by the type checker³.

Definition 10 (Zero type). Each sample type T has an associated *zero* type, notated 0_T , and defined by the following rules:

$$\begin{split} 0_{\mathsf{int}[l,h]} &= \mathsf{int}[0,0] \ ; \\ 0_{\mathsf{float}[l,h]} &= \mathsf{float}[0.0,0.0] \ ; \\ 0_{[n]\mathsf{T}} &= [n]0_{\mathsf{T}} \ . \end{split}$$

When V represents the set of sample values denoted by a type T , we know 0_V has also type 0_T .

Definition 11 (Type operations). The type domain supports type operations that are either (1) extensions of usual arithmetic operations or (2) a least-upper bound operation \sqcup . For a generic type operator \star and $N, N' \in \{\text{int}, \text{float}\}$, they are defined by the following rules:

```
\begin{split} \operatorname{int} & \sqcup \operatorname{float} = \operatorname{float} \;; \\ [l,h] & \sqcup [l',h'] = [\min(l,l'),\max(h,h')] \;; \\ N[l,h] \star N'[l',h'] &= (N \sqcup N')([l,h] \star [l',h']) \;; \\ [n] \mathsf{T} \star [n] \mathsf{T}' &= [n] (\mathsf{T} \star \mathsf{T}') \;. \end{split}
```

under the sole conservative constraint that, for any arithmetic operator \star , $[l,h]\star[l',h']=[L,H]$ such that, for all $x\in[l,h]$ and $x'\in[l',h']$, the value of $x\star x'$ is in [L,H]. Note that total arithmetic type operations are thus always definable, using the worst-case definition $[l,h]\star[l',h']=[-\infty,+\infty]$.

 $^{^3}$ Faust users can always introduce explicit min and/or max operations to explicitly bound intervals to make such functions total.

4.2 Signal type environment Γ

Definition 12 (Signal-type environment). A signal type environment Γ is used to store type hypotheses for incoming signals. It maps each mutually recursive signals X_i and each input signal I_n to an appropriate signal type T^r :

$$\Gamma(X_i) = N[l, h]^r, \quad N \in \{\text{int}, \text{float}\} ;$$

$$\Gamma(I_n) = \text{float}[-\infty, +\infty]^r ,$$
(3)

and, in each binding, for some appropriate N, l, h and r. Note how scalar rates are annotated with a value interval. This information is crucial to ensure that Faust expressions can be compiled with a statically-known memory footprint, in particular when handling delay lines. This information is also used to ensure that vector operations are safe: the size information used to create them is know at compile time, while array accesses are known to be within array bounds. As we can see, only scalar signal types can be assigned to input signals. This means that communications with the outside world are limited to scalar signals (this scalar property is also checked for the resulting signals), and that vectors can only be communicate in serialized form.

While the full audio range is often represented by the interval [-1.0, +1.0] in practice, this restriction is not enforced in Faust and signals can make use of the full floating point range $[-\infty, +\infty]$.

Mutually recursive signals can be seen as additional scalar inputs and outputs, where each output is connected to the corresponding input via a 1-sample delay. The type and rate of the corresponding input and output must be the same. Even though our algorithm could probably handle arbitrary types on recursive signals, we indeed believe that taking a simpler approach is granted in the type of audio applications we envision.

4.3 Typing rules

The signal typing rules $\Gamma \vdash (E, D) : \mathsf{T}^r$ are provided below by induction on E. Since D is seldom used, we note E the pair (E, D) when D is not used locally in a given rule.

Definition 13 (Constant signals typing rules).

$$\frac{1}{\Gamma \vdash k : \mathsf{int}[k, k]^1} \tag{Int}$$

$$\frac{}{\Gamma \vdash f : \mathsf{float}[r, r]^1} \tag{Float}$$

Definition 14 (Input and recursive signals).

$$\frac{\Gamma \vdash I_n : \Gamma(I_n)}{\Gamma \vdash I_n : \Gamma(I_n)}$$
 (Input)

$$\frac{\Gamma \vdash (E_i, D) : \Gamma(X_i) \quad D(X) = \langle E_0 E_1 \dots E_{n-1} \rangle \quad i \in [0, n-1]}{\Gamma \vdash (X_i, D) : \Gamma(X_i)} \quad (\text{Recursive})$$

Definition 15 (Numerical operations on signals).

$$\frac{\Gamma \vdash E_1 : \mathsf{T}_1^r \quad \Gamma \vdash E_2 : \mathsf{T}_2^r \quad \mathsf{T} = \mathsf{T}_1 \sqcup \mathsf{T}_2}{\Gamma \vdash E_1 \star E_2 : \mathsf{T}^r} \tag{Op}$$

Definition 16 (Delay operation).

$$\frac{\Gamma \vdash E_1 : \mathsf{T}_1^r \quad \Gamma \vdash E_2 : \mathsf{int}[k_1, k_2]^r \quad 0 \le k_1 \le k_2}{\Gamma \vdash E_1 @ E_2 : (\mathsf{T}_1 \sqcup 0_{\mathsf{T}_1})^r}$$
 (Delay)

Definition 17 (Up and Down sampling).

$$\frac{\Gamma \vdash E : \mathsf{T}^r}{\Gamma \vdash E \uparrow^n : \mathsf{T}^{nr}} \tag{Up}$$

$$\frac{\Gamma \vdash E : \mathsf{T}^{nr}}{\Gamma \vdash E \downarrow^{n} : \mathsf{T}^{r}} \tag{Down}$$

Definition 18 (Vectorize and Serialize).

$$\frac{\Gamma \vdash E : \mathsf{T}^{nr}}{\Gamma \vdash \mathsf{v}(E, n) : [n]\mathsf{T}^r}$$
 (Vectorize)

$$\frac{\Gamma \vdash E : [n]\mathsf{T}^r}{\Gamma \vdash \mathsf{s}(E) : \mathsf{T}^{nr}}$$
 (Serialize)

$$\frac{\Gamma \vdash E_1 : [n]\mathsf{T}_1^r \quad \Gamma \vdash E_2 : [m]\mathsf{T}_2^r \quad \mathsf{T} = \mathsf{T}_1 \sqcup \mathsf{T}_2}{\Gamma \vdash E_1 \# E_2 : [n+m]\mathsf{T}^r}$$
 (Concat)

$$\frac{\Gamma \vdash E_1 : [n]\mathsf{T}_1^r \quad \Gamma \vdash E_2 : \mathsf{int}[k_1, k_2]^r \quad 0 \le k_1 \quad k_2 < n}{\Gamma \vdash E_1[E_2] : \mathsf{T}_1^r} \tag{Access}$$

Definition 19 (Type/rate-correct signal expression). A signal expression (E, D) is said type/rate-correct iff there exist Γ , Γ and r such that $\Gamma \vdash (E, D) : \Gamma^r$.

Definition 20 (Signal type). A signal s is said to have type T^r , noted $s : \mathsf{T}^r$, iff, for all $t \in \mathbb{T}_r$, one has $s(t) \in \mathbb{M}(\mathsf{T})$.

Proposition 21 (Subject Reduction). Assume a causal and type/rate-correct signal expression (E, D) such that $\Gamma \vdash (E, D) : \mathsf{T}^r$. Then:

- $\mathbb{T}_r \subseteq \text{Dom}(\mathbb{S}_a(E^{(r)}));$
- and, if $a(I_n) : \Gamma(I_n)$ for all input signals I_n , then $\mathbb{S}_a(E^{(r)}) : \mathsf{T}^r$.

4.4 Sample-type inference

In all signal typing rules above but one, sample types and rates are independent. The only one that creates a dependence is (Serialize); the size of the vector of the incoming signal is needed to compute the rate of the output signal. Therefore, we can infer first the sample-types independently, and then the rates, once the type information is available. In this section, we will rewrite the typing rules by separating the sample-types and the rates, in a two-step process.

First, a new, simpler type environment, noted $\Omega = \Omega(\Gamma)$, is derived from Γ ; it is just a mapping that associates to each x in the domain of Γ the value type T , discarding the rate information r present in $\Gamma(x) = \mathsf{T}^r$.

Second, the sample-type rules are defined as just the signal typing rules of Section 4 where rate information is erased. In each rule, all typing judgments $\Gamma \vdash (E,D) : \mathsf{T}^r$ are replaced by $\Omega \vdash (E,D) : \mathsf{T}$.

Lemma 22 (Sample Type Consistency). If $\Gamma \vdash (E, D) : \mathsf{T}^r$, then $\Omega(\Gamma) \vdash (E, D) : \mathsf{T}$.

Proof. Trivial. Since the datatypes of signal values do not depend on rates, removing rate information doesn't prevent data-only type checking to proceed. \Box

With this two-step approach, the role of the straightforward sample-type inference algorithm (not presented here) will just be to compute a sample type environment Ω for any given signal (E, D).

5 Rate inference

Starting with a tuple of expressions $L = \langle E_0, E_1, \ldots \rangle$ that share a common recursive definition environment D and which, typically, represent the output signals of a Faust program, the rate inference algorithm is a three-stage process that

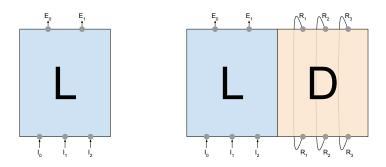


Figure 5: Extending $L = \langle E_0, E_1 \rangle$ with its recursive subexpressions

- extends L with all the recursive subexpressions that can be reached,
- infers a rate environment Δ_i for each expression E_i of the extended L,
- and forms Δ by combining the Δ_i together.

5.1 Rate environments

Definition 23 (Rate environment). A rate environment Δ is a mapping that associates to some input signal I_n and mutually recursive signal X_i a rate r.

Definition 24 (Joinable environments). Two environments Δ_1 and Δ_2 can be joined, written $\Delta_1 \simeq \Delta_2$, iff

$$\forall x \in \text{Dom}(\Delta_1) \cap \text{Dom}(\Delta_2), \ \Delta_1(x) = \Delta_2(x) \ . \tag{4}$$

Definition 25 (Union of joinable environments). The union of two joinable environments Δ_1 and Δ_2 is written $\Delta_1 \cup \Delta_2$. The resulting environment is such that:

$$\operatorname{Dom}(\Delta_1 \cup \Delta_2) = \operatorname{Dom}(\Delta_1) \cup \operatorname{Dom}(\Delta_2) ;$$

$$(\Delta_1 \cup \Delta_2)(x) = \begin{cases} \Delta_1(x), & \text{if } x \in \operatorname{Dom}(\Delta_1) \\ \Delta_2(x), & \text{if } x \in \operatorname{Dom}(\Delta_2) \end{cases} .$$

$$(5)$$

Definition 26 (Scaled environment). We define $n\Delta$ as the environment Δ scaled by an integer factor n, i.e., such that:

$$Dom(\Delta) = Dom(n\Delta) ;$$

$$\forall x \in Dom(\Delta), \ (n\Delta)(x) = n\Delta(x) .$$
 (6)

Definition 27 (Rate-scalable expressions). A typable expression E is rate-scalable, written Adj(E), if one can scale its rate r by scaling its environment, i.e., for all signal type environments Γ and type T:

$$\Gamma \vdash E : \mathsf{T}^r \Rightarrow n\Gamma \vdash E : \mathsf{T}^{nr} ,$$
 (7)

where the notion of rate environment scaling is straightforwardly extended to signal type environments Γ . The idea behind rate-scalable expressions is that some signals can have their rate adjusted, i.e., properly scaled, when the context in which they are used requires it, and others don't. For instance, $X_1 \downarrow^3 +2$ cannot see its rate, here 1 (constants have a fixed rate of 1), modified, while $X_1 \uparrow^2 + I_0$, whose rate only depends on the ones of X_1 and I_0 , can indeed be adapted if these do have to change. Our algorithm will take advantage of such flexibility whenever possible.

Proposition 28. The recursive identifiers X_i and inputs I_n are rate-scalable. Expressions $E \downarrow^n$, $E \uparrow^n$, v(E,n) and s(E) are also rate-scalable, as are binary expressions, when, recursively, E is rate-scalable.

Definition 29 (Rate-fix expressions). A typable expression E is said to be rate-fix, written Fix(E), if it is not rate-scalable:

$$Fix(E) = \neg Adj(E) . (8)$$

Definition 30 (Uniform rate environment). A rate environment Δ is said uniform iff all x in $\mathsf{Dom}(\Delta)$ have the same rate-scalability in Δ , $\Delta(x)$.

Environments of identifiers that are all rate-scalable are decorated with a rate-scalability of 1: Δ^1 . For rate-fix expressions, the environment will be decorated with a 0 value: Δ^0 .

Proposition 31. In the sequel, all rate-scalable rate environments are uniform.

5.2 Combining rate environments

Definition 32 (Independent rate environments). Two rate environments Δ_1 and Δ_2 are independent iff

$$Dom(\Delta_1) \cap Dom(\Delta_2) = \emptyset . (9)$$

Definition 33 (Dependent rate environments). Two rate environments Δ_1 and Δ_2 that are not independent are called dependent and thus satisfy the following equation:

$$Dom(\Delta_1) \cap Dom(\Delta_2) \neq \emptyset . \tag{10}$$

Definition 34 (Rate environment addition). The addition $\Delta_1^{v_1} + \Delta_2^{v_2}$ of two dependent environments $\Delta_1^{v_1}$ and $\Delta_2^{v_2}$ is recursively defined according to the following cases:

$$\frac{x \in \text{Dom}(\Delta_1) \cap \text{Dom}(\Delta_2) \quad r_i = \Delta_i(x) \quad m = \text{lcm}(r_1, r_2) \quad (\frac{m}{r_1})^{v_1} \Delta_1 \simeq (\frac{m}{r_2})^{v_2} \Delta_2}{\Delta_1^{v_1} + \Delta_2^{v_2} \to ((\frac{m}{r_1})^{v_1} \Delta_1 \cup (\frac{m}{r_2})^{v_2} \Delta_2)^{v_1 v_2}}$$
(11)

Basically, if there is an identifier x in the intersection of the Δ_i , we need to be sure they provide the same rate to x, to allow the Δ_i to be combined together. If one of these environments is fixed $(v_i = 0)$, we just have to recover the rate associated to x there, namely $\Delta_i(x)$. However, if one environment (or both) is rate-scalable, we have more leeway, and can scale them to ensure they provide the same rate; we pick here the $lcm(r_1, r_2)$ to be this common rate.

Two comments are warranted about this important rule. First, note that the above definition is well-formed; the exact choice of x in the rules above has no impact on the end result, since all rate environments are uniform, and so rates will be modified always in the same way. Second, even though the least common multiplier operation is usually applied to natural numbers, we use here its extension to rationals (see, e.g., [15]), where $\text{lcm}(n_1/p_1, n_2/p_2) = \text{lcm}(n_1, n_2)/\text{gcd}(p_1, p_2)$. The important aspect here is that the ratio of such a least common multiplier with its n_i/p_i arguments is always a natural number.

Lemma 35. The addition of two rate environments $\Delta_1^{v_1} + \Delta_2^{v_2}$ defined by the rule above is a (1) commutative and (2) associative operation.

Proof.

- 1. Commutativity is obvious, since \simeq is an equivalence relation
- 2. Associativity is a direct consequence of the associativity of the operators used to define rate environment addition: multiplication on rates, product of rate-scalabilities, set intersection and union, and lcm operation on rationals. \Box .

The domain of dependent rate environments is thus a commutative semigroup for addition.

5.3 Local rate inference rules

The rate inference algorithm described here uses a set of rules

$$E, \Omega \to \langle \Delta^v, r \rangle$$

that express how to compute, for an expression E and sample-type environment Ω , a compatible rate environment Δ , with its rate-scalability v, and a so-called local rate r. They are called local since they don't handle recursive signals, which is addressed in a subsequent phase. As usual, Ω is omitted when not needed locally.

Note that our algorithm infers, from rates for constants, inputs and recursive signals that are assumed to be integers, rates that are also integer, and not rational, as introduced above. Also, to show the flexibility of our approach, we fixed the rate variability of constants to 0 and the ones of identifiers to 1; this could easily be further parametrized by introducing a rate variability environment, for instance to include fixed-rate input signals.

Proposition 36. If $E, \Omega \to \langle \Delta^1, r \rangle$, then E is rate-scalable.

Definition 37 (Rules for numbers). All numbers are of fixed rate 1. We note \perp the environment with an empty domain.

$$k \to \langle \perp^0, 1 \rangle \tag{Int}$$

$$f \to \langle \perp^0, 1 \rangle \tag{Float}$$

Definition 38 (Rules for inputs). All inputs, actual inputs but also inputs of recursive signals, are of rate-scalable rate, initially 1.

$$\frac{1}{I_n \to \langle \bot [I_n \to 1]^1, 1 \rangle}$$
 (Input)

$$X_i \to \langle \bot [X_i \to 1]^1, 1 \rangle$$
 (Recursive)

Definition 39 (Rules for up-sampling and serialize).

$$\frac{E \to \langle \Delta^v, r \rangle}{E \uparrow^n \to \langle \Delta^v, nr \rangle}$$
 (Upsampling)

$$\frac{\Omega \vdash E : [n]T \quad E \to \langle \Delta^v, r \rangle}{\mathsf{s}(E) \to \langle \Delta^v, nr \rangle}$$
 (Serialize)

Definition 40 (Rules for down-sampling and vectorize). Note the "-var" rule variants below are compatible with their non-"-var" versions; determinism is thus preserved.

$$\frac{E \to \langle \Delta^v, nr \rangle}{E \downarrow^n \to \langle \Delta^v, r \rangle}$$
 (Down)

$$\frac{E \to \langle \Delta^1, r \rangle \quad m = \operatorname{lcm}(n, r)}{E \downarrow^n \to \langle (\frac{m}{r} \Delta)^1, m/n \rangle}$$
 (Down-var)

$$\frac{E \to \langle \Delta^v, nr \rangle}{\mathsf{v}(E, n) \to \langle \Delta^v, r \rangle}$$
 (Vectorize)

$$\frac{E \to \langle \Delta^1, r \rangle \quad m = \operatorname{lcm}(n, r)}{\mathsf{v}(E, n) \to \langle (\frac{m}{r} \Delta)^1, m/n \rangle}$$
 (Vect-var)

Definition 41 (Rules for monorate binary signal expressions). To handle in a general way binary expressions that force their subexpressions to have the same rate, we introduce, for the sake of simplicity, a generic monorate pairing operator between signal expressions, typed with a pair of types.

$$\frac{(E_1, E_2) \to \langle \Delta^v, r \rangle}{E_1 \star E_2 \to \langle \Delta^v, r \rangle} \tag{Op}$$

$$\frac{(E_1, E_2) \to \langle \Delta^v, r \rangle}{E_1@E_2 \to \langle \Delta^v, r \rangle}$$
 (Delay)

$$\frac{(E_1, E_2) \to \langle \Delta^v, r \rangle}{E_1 \# E_2 \to \langle \Delta^v, r \rangle}$$
 (Concat)

$$\frac{(E_1, E_2) \to \langle \Delta^v, r \rangle}{E_1[E_2] \to \langle \Delta^v, r \rangle}$$
 (Access)

Definition 42 (Rules for pairs of expressions). General rule for a monorate pair of expressions (E_1, E_2) .

$$\frac{E_i \to \langle \Delta_i^{v_i}, r_i \rangle \ \Delta_i' = \Delta_i[o \to r_i] \ \Delta_1'^{v_1} + \Delta_2'^{v_2} \to \Delta^v}{\langle E_1, E_2 \rangle \to \langle \Delta_{/o}^v, \Delta(o) \rangle}$$
(Pair)

where Δ'_i introduces o as a free identifier not in the domain of any of the Δ_i ; here, one can think of o as a proxy for the result. Since it is used in the correctness proof, but serves no other purpose, it is removed in the end result environment ($\Delta_{/x}$ is identical to Δ , except it is undefined for x).

5.4 Soundness

Definition 43 (Well-typed Mapping). A recursive mapping D is well-typed in Γ , written $\Gamma \vdash D$, iff, for all $X \in \text{Dom}(D)$ and $i \in [0, \text{length}(D(X)) - 1]$, one has $\Gamma \vdash (E_i, D) : \Gamma(X_i)$.

Definition 44. A pair (Ω, Δ) is *included* into Γ , written $(\Omega, \Delta) \sqsubset \Gamma$, iff, for all x in $Dom(\Delta)$, one has $\Gamma(x) = \Omega(x)^{\Delta(x)}$.

Lemma 45. If $(\Omega, \Delta_1 \cup \Delta_2) \sqsubset \Gamma$, then $(\Omega, \Delta_i) \sqsubset \Gamma$.

Proof. By definition. \Box

Theorem 46 (Local Rate Inference Soundness). Assume that, for some integer p, we have

- $\Omega \vdash (E, D) : \mathsf{T}$,
- $(E,\Omega) \to \langle \Delta^v, r \rangle$,
- $(\Omega, p^v \Delta) \sqsubset \Gamma$,
- and $\Gamma \vdash D$.

Then, $\Gamma \vdash (E, D) : \mathsf{T}^{p^v r}$.

This is the first of the main theorems of this paper. Assume we have a signal expression E that includes recursive signals kept into the mapping D. Moreover, we assume that E, together with D, is properly sample-typed, i.e., it has a "standard" type T in some "standard" sample type environment Ω . Assume also that, when performing rate checking on (E,Ω) via the \to relation, we derived some rate environment Δ and related rate-scalability v, together with a rate r for Signal E. Then, two cases can occur.

- Either v = 0, in which case $p^v = 1$, and thus we also assume that (Ω, Δ) is compatible with, i.e., included into, some signal environment Γ (which includes rate information for identifiers), with which moreover D can be also properly typed.
- Or v=1, in which case, since Δ is rate-scalable, for any scaled environment $p\Delta$, we suppose we can also assume all the $(\Omega, p\Delta)$ are compatible with Γ , and that D is properly typed.

Then, under all these assumptions, the theorem states that E with D has, in addition to Type T, indeed Rate r (or any pr, if v = 1) in the type and rate environment Γ . The rate inference algorithm is thus sound.

Proof. By induction on E and case analysis.

- **Numbers.** Trivial, with the (Int) and (Float) typing rules, since v=0, $\Delta=\perp$ and r=1.
- **Input.** We have $\langle \Delta^v, r \rangle = \langle \bot [\mathsf{I}_n \to 1]^1, 1 \rangle$.

By definition of \Box with v=1, we know $\Gamma = \Gamma_0[\mathsf{I}_n \to \mathsf{float}[-\infty, +\infty]^p]$ for some Γ_0 . Since v=1 and r=1, we have $\mathsf{T}^{p^v r} = \Omega(\mathsf{I}_n)^p = \mathsf{float}[-\infty, +\infty]^p$. We thus get the conclusion by the (Input) typing rule.

Recursive. We have $\langle \Delta^v, r \rangle = \langle \bot [X_i \to 1]^1, 1 \rangle$.

By definition of \Box with v=1, we know $\Gamma = \Gamma_0[X_i \to \Omega(X_i)^p]$ for some Γ_0 . Since, moreover, r=1, we have $\mathsf{T}^{p^v r} = \Omega(X_i)^p$. Also, since $\Gamma \vdash D$, we know that for all $X \in \mathsf{Dom}(D)$ and $X_i \in \mathsf{Dom}(X)$, one has $\Gamma \vdash E_i : \Gamma(X_i)$. Thus, by application of the (Recursive) typing rule, we deduce that $\Gamma \vdash X_i : \Gamma(X_i)$, yielding the conclusion.

Upsampling. We have $E = E' \uparrow^n$ and $\langle \Delta^v, r \rangle = \langle \Delta^v, nr' \rangle$, with $E' \to \langle \Delta^v, r' \rangle$.

By the (Up) sample typing rule, $\Omega \vdash E : \mathsf{T}$ implies that $\Omega \vdash E' : \mathsf{T}$. Thus, by induction, we get $\Gamma \vdash E' : \mathsf{T}^{p^v r'}$.

By the (Up) typing rule, we then get $\Gamma \vdash E : \mathsf{T}^{np^v r'}$. Since r = nr', then, we obtain the conclusion.

Serialize. We have $E = \mathsf{s}(E')$ and $\langle \Delta^v, r \rangle = \langle \Delta^v, nr' \rangle$, with $E' \to \langle \Delta^v, r' \rangle$ with $\Omega \vdash E' : [n]\mathsf{T}'$.

By induction, we get $\Gamma \vdash E' : [n]\mathsf{T}'^{p^vr'}$.

By the (Serialize) typing rule, we then get $\Gamma \vdash E : \mathsf{T}'^{np^v r'}$. Since r = nr', then, we obtain the conclusion $\Gamma \vdash E : \mathsf{T}'^{p^v r}$.

Down. We have $E = E' \downarrow^n$ and $\langle \Delta^v, r \rangle$ such that $E' \to \langle \Delta^v, r' \rangle$ and r' = nr.

By the (Down) sample typing rule, $\Omega \vdash E : \mathsf{T}$ implies that $\Omega \vdash E' : \mathsf{T}$. Thus, by induction, we get $\Gamma \vdash E' : \mathsf{T}^{p^v r'}$.

By the (Down) typing rule, since $\mathsf{T}^{p^v r'} = \mathsf{T}^{p^v n r}$, we then get $\Gamma \vdash E : \mathsf{T}^{p^v r}$, yielding the conclusion.

Down-var. We have $E = E' \downarrow^n$ and $\langle \Delta^v, r \rangle = \langle (\frac{m}{r'}\Delta')^1, m/n \rangle$ such that $E' \to \langle \Delta'^1, r' \rangle$ and $m = \operatorname{lcm}(n, r')$. We also assume that $(\Omega, p\Delta) \sqsubset \Gamma$, since v = 1.

By the (Down) sample typing rule, $\Omega \vdash E : \mathsf{T}$ implies that $\Omega \vdash E' : \mathsf{T}$. Thus, by induction on E', with $p^m_{r'}$ as p' and v' = 1 in this inductive step, we get $\Gamma \vdash E' : \mathsf{T}^{p^m_{r'}r'}$, i.e., $\Gamma \vdash E' : \mathsf{T}^{pm}$.

By the (Down) typing rule, we then get $\Gamma \vdash E : \mathsf{T}^{pm/n}$, yielding the conclusion.

- **Vectorize and Vect-var.** Use the same reasoning as for (Down) and (Down-var).
- **Binary expressions.** Direct consequence of the proof for pair of expressions.
- **Pair of expressions.** We have $E = (E_1, E_2)$ and $E \to \langle \Delta_{/o}^v, r \rangle$ such that $E_i \to \langle \Delta_i^{v_i}, r_i \rangle$, $\Delta_1'^{v_1} + \Delta_2'^{v_2} \to \Delta^v$ and $r = \Delta(o)$. We proceed by case on the pair (v_1, v_2) . Note that the removal of Identifier o from Δ has no influence on the induction steps taken in the proof below, since they are irrelevant in the typing of E_i .
 - (0,0). By definition of the rate environment addition, we have $\Delta^v = (\Delta'_1 \cup \Delta'_2)^0$ with $\Delta'_1 \simeq \Delta'_2$. Thus, for all x in $\text{Dom}(\Delta'_1) \cap \text{Dom}(\Delta'_2)$ and thus o, one has $\Delta(x) = \Delta'_1(x) = \Delta'_2(x)$. This entails $r_1 = \Delta'_1(o) = \Delta'_2(o) = r_2$. By induction, since $(\Omega, \Delta'_1 \cup \Delta'_2) \sqsubset \Gamma$ implies $(\Omega, \Delta'_i) \sqsubset \Gamma$ and thus $(\Omega, \Delta_i) \sqsubset \Gamma$, we have $\Gamma \vdash E_i : \mathsf{T}_i^{r_i}$. Thus, with $r_1 = r_2 = \Delta(o)$ and $\mathsf{T} = (\mathsf{T}_1, \mathsf{T}_2)$, we get the conclusion $\Gamma \vdash E : \mathsf{T}^r$.
 - (0,1). We have $\Delta^v = (\Delta'_1 \cup n\Delta'_2)^0$, for $n = m/r_2$. Here, one can show, similarly as above with $\Delta'_1 \simeq n\Delta'_2$, that $r_1 = nr_2$. By induction, since $(\Omega, (\Delta'_1 \cup n\Delta'_2)) \sqsubset \Gamma$ implies $(\Omega, n^{v_i}\Delta'_i) \sqsubset \Gamma$ and thus $(\Omega, n^{v_i}\Delta_i) \sqsubset \Gamma$, we have (using $p_2 = n$) that $\Gamma \vdash E_i : T_i^{n_i r_i}$ with $n_i = n^{v_i}$. Thus, with $n^0 r_1 = n^1 r_2 = \Delta(o)$ and $T = (T_1, T_2)$, we get the conclusion $\Gamma \vdash E : T^r$.
 - (1,0). This is the symmetrical case of the previous one.
 - (1,1). Here, $r = \Delta(o) = \operatorname{lcm}(r_1, r_2)$. The rate addition rule ensures that $\Delta^v = (\frac{r}{r_1}\Delta'_1 \cup \frac{r}{r_2}\Delta'_2)^1$. Since $(\Omega, p\Delta) \sqsubset \Gamma$ implies $(\Omega, p\frac{r}{r_i}\Delta'_i) \sqsubset \Gamma$ and thus $(\Omega, p\frac{r}{r_i}\Delta_i) \sqsubset \Gamma$, we have, by induction with $p_i = p\frac{r}{r_i}$, that $\Gamma \vdash E_i : \mathsf{T}_i^{p\frac{r}{r_i}r_i}$. Thus, with $p\frac{r}{r_i}r_i = pr = p\Delta(o)$ and $\mathsf{T} = (\mathsf{T}_1, \mathsf{T}_2)$, we get the conclusion $\Gamma \vdash E : \mathsf{T}^{pr}$. \square

5.5 Integer Completeness

We define an integer-only version $\Gamma \vdash_{\mathbb{N}} E : \mathsf{T}^R$ of the $\Gamma \vdash_{E} : \mathsf{T}^R$ typing relation. In $\vdash_{\mathbb{N}}$, it is assumed that all derivation trees use only integer rates.

Theorem 47 (Local Rate Inference Integer Completeness). If $\Gamma \vdash_{\mathbb{N}} E : \mathsf{T}^R$, then there exist $\Delta, v \in \{0, 1\}, r \in \mathbb{N}$ and $k \in \mathbb{N}$ such that $(E, \Omega(\Gamma)) \to \langle \Delta^v, r \rangle$ with $R = rk^v$ and $(\Omega(\Gamma), k^v \Delta) \sqsubseteq \Gamma$.

This is the second important theorem of this paper. Assume that there exists a derivation, involving only integer rates, of the type and integer rate T^R of a signal expression E in a signal environment Γ . Then, this theorem states that the rate inference algorithm $(E,\Omega(\Gamma))\to \langle \Delta^v,r\rangle$ will succeed in finding a rate environment Δ with a rate-scalability v and (integer) rate r. Moreover, the inferred rate r will be minimal in the sense that, if the expression is found rate-scalable (v=1), then the derived rate R will be an integer multiple of r and the multiplication factor (k=R/r) is fine-tuned to make all signals in Δ compatible, after multiplication with k, with the signal environment Γ .

Proof. By induction on E and case analysis, assuming $\Gamma \vdash_{\mathbb{N}} E : \mathsf{T}^R$. As usual, $\Omega(\Gamma)$ is omitted when not needed.

Numbers. Trivial, with the (Int) and (Float) typing rules, with $\Delta = \bot, v = 0, r = 1$ and any k.

Input. We just have to choose Δ, v and r such that $\langle \Delta^v, r \rangle = \langle \bot [\mathsf{I}_n \to 1]^1, 1 \rangle$. Since we know that $\Gamma \vdash_{\mathbb{N}} \mathsf{I}_n : \mathsf{T}^R$, finally just choose k = R to ensure the conclusion.

Recursive. This case is the same as for inputs (note that the usually tricky handling of recursive types does not translate when only looking at rates).

Upsampling. We have $E = E' \uparrow^n$ and, using the (Up) typing rule, we have $\Gamma \vdash_{\mathbb{N}} E' : \mathsf{T}^{R'}$ with R = nR'.

By induction, there exist a tuple $\langle \Delta'^{v'}, r' \rangle$ and k' such that $(E', \Omega(\Gamma)) \to \langle \Delta'^{v'}, r' \rangle$ and $R' = r'k'^{v'}$.

Applying the (Up) sampling step of the rate inference algorithm, we just choose $\langle \Delta^v, r \rangle = \langle \Delta'^{v'}, nr' \rangle$. We are left with finding k such that $R = rk^v$, i.e., such that $nR' = nr'k^{v'}$ or $R' = r'k^{v'}$. We just have to choose k = k'.

Serialize. We have $E = \mathsf{v}(E',n)$. This case is similar to the upsampling case, except that, in addition, one needs to use the Sample Type Consistency property to establish $\Omega(\Gamma) \vdash E' : [n]T'$, which is needed to execute the (Serialize) algorithm step.

Down. We have $E = E' \downarrow^n$ and, using the (Down) typing rule, we have $\Gamma \vdash_{\mathbb{N}} E' : \mathsf{T}^{R'}$ with nR = R'.

By induction, there exist a tuple $\langle \Delta'^{v'}, r' \rangle$ and k' such that $(E', \Omega(\Gamma)) \to \langle \Delta'^{v'}, r' \rangle$ and $R' = r'k'^{v'}$.

There are three cases.

- First, assume there is r'' such that r' = nr''. Using the (Down) algorithm step, choose $\langle \Delta^v, r \rangle = \langle \Delta'^{v'}, r'' \rangle$. Then, we only have to find k such $R = r''k^v$, i.e., $nR = nr''k^v = r'k^v$, i.e., such that $R' = r'k^v$. Thus, just choose k = k' to complete the step.
- Then, assume that there is no such r'' and v' = 0. This would make the rate inference algorithm fail. Yet, such a case is impossible, since, having both $R' = r'k^0$ by induction and R' = nR by typing, we see that the rate r' must be a multiple of n: a contradiction.
- Finally, we have v' = 1, which enables the (Down-var) algorithm step.

Here, we choose $\langle \Delta^v, r \rangle = \langle \frac{m}{r'} \Delta'^1, m/n \rangle$, where m = lcm(n, r'). We need to find k such $R = (m/n)k^v$, i.e., such that $nR = mk^1$. We choose k = r'k'/m,

First, k is indeed an integer. We have r'|r'k' and n|r'k', since r'k' = R' = nR. Thus m = lcm(n, r')|r'k'.

Moreover, $k\Delta = r'k'/m(\frac{m}{r'}\Delta') = k'\Delta'$, and thus $(\Omega(\Gamma), k^v\Delta) \sqsubseteq \Gamma$, completing the step.

Vectorize. Use the same reasoning as for (Down).

Pair of expressions. We have $E = (E_1, E_2)$. Using the (Op) typing rule, we also have $\Gamma \vdash_{\mathbb{N}} E_i : \mathsf{T_i}^R$.

By induction, there exist tuples $\langle \Delta_i^{v_i}, r_i \rangle$ and k_i such that $(E_i, \Omega(\Gamma)) \to \langle \Delta_i^{v_i}, r_i \rangle$ with $R = r_i k_i^{v_i}$ and $(\Omega(\Gamma), k_i^{v_i} \Delta_i) \sqsubseteq \Gamma$.

Using the (Pair) algorithm step, choose $\Delta^v = {\Delta'}_{/o}^v$ with ${\Delta'}^v = ({\Delta'}_{1}^{v_1} + {\Delta'}_{2}^{v_2})^{v_1 v_2}$ and $r = {\Delta'}(o)$. This environment addition is well-defined,

since (1) one can take x = o in the antecedent of the definition of addition and (2) $(\frac{m}{r_1})^{v_1} \Delta'_1 \simeq (\frac{m}{r_2})^{v_2} \Delta'_2$, with $m = \text{lcm}(r_1, r_2)$.

Property (2) is true by the Joinable Environment Scaling Equivalence lemma (see below) for Δ_1 and Δ_2 , since, by induction, we have $(\Omega(\Gamma), k_i^{v_i} \Delta_i) \sqsubseteq \Gamma$.

It is, also, true for o, present in both Δ'_i . Indeed, $\Delta'_i(o) = (\frac{m}{r_i})^{v_i} r_i = (\frac{m}{r_i})^{v_i} (R/k_i^{v_i}) = (\frac{mk_i^{v_i}}{R})^{v_i} (R/k_i^{v_i}) = m^{v_i} R^{1-v_i}$, since $v_i v_i = v_i$. Since $R = r_1 k_1^{v_1} = r_2 k_2^{v_2}$, one has R = m'm for some m'. Thus, $\Delta'_i(o) = m^{v_i} (m'm)^{1-v_i} = mm'^{1-v_i}$, and two cases occur.

- When the values of v_i are the same, we obtain the sought equality.
- Assume then, wlog, that $v_1 = 0$ and $v_2 = 1$. We need to show that m (for $v_2 = 1$) is equal to R (for $v_1 = 0$). Indeed, in this particular case, $m = \operatorname{lcm}(r_1, r_2) = \operatorname{lcm}(R, R/k_2) = R$.

We can now proceed to proving the two conclusion conditions of the theorem.

• We have to find k such that $R = \Delta'(o)k^{v_1v_2} = (\frac{m}{r_i})^{v_i}r_ik^{v_1v_2}$. First, assume $v_1 = v_2$. Then, R must be $(\frac{m}{r_1})^{v_1}r_1k^{v_1v_2}$. Choose $k = r_1k_1^{v_1}/m$ (which is an integer since $r_1|r_1k_1^{v_1}$ and $r_2|r_2k_2^{v_2} = r_1k_1^{v_1}$). Then R must be $(\frac{m}{r_1})^{v_1}r_1(r_1k_1^{v_1}/m)^{v_1v_2} = (\frac{m}{r_1})^{v_1}r_1(r_1k_1/m)^{v_1}$, since $v_1v_2 = v_1$. After simplification, we get $R = r_1k_1^{v_1}$, which is true.

In the second case, the v_i are different. Then, wlog, we take $v_1 = 0$. After simplifying the formula for R, we need to show that R = m. This is indeed true, since $R = r_1 = r_2 k_2$ and k_2 is an integer, leading to $m = r_1 = R$.

• We need to show that $(\Omega(\Gamma), k^v \Delta) \sqsubseteq \Gamma$, with $v = v_1 v_2$. First, assume $v_1 = v_2$. We have set $k = r_1 k_1/m$, which gives $k^{v_1 v_2} \Delta = (r_1 k_1/m)^{v_1} (\frac{m}{r_1})^{v_1} \Delta_1$, which yields $k^{v_1 v_2} \Delta = k_1^{v_1} \Delta_1$, giving the sought conclusion.

In the second case, with different v_i and $v_1 = 0$, we need to show $(\Omega(\Gamma), \Delta) \sqsubseteq \Gamma$. It is a direct consequence of the induction for Δ_1 . For the Δ_2 part of Δ , we need to show that $(\Omega(\Gamma), (\frac{m}{r_2})^1 \Delta_2) \sqsubseteq \Gamma$. Yet, we have $R = r_1 = r_2 k_2$, yielding $m = r_1$; we need $(\Omega(\Gamma), (\frac{r_1}{r_2})\Delta_2) \sqsubseteq \Gamma$, i.e., $(\Omega(\Gamma), k_2 \Delta_2) \sqsubseteq \Gamma$, which is true, by induction. \square

Lemma 48 (Joinable Environment Scaling Equivalence). If $k_1^{v_1} \Delta_1 \simeq k_2^{v_2} \Delta_2$ and $r_1 k_1^{v_1} = r_2 k_2^{v_2}$, then $(\frac{m}{r_1})^{v_1} \Delta_1 \simeq (\frac{m}{r_2})^{v_2} \Delta_2$, with $m = \text{lcm}(r_1, r_2)$.

Proof. This property must verified for any element y in the intersection of the Δ_i , by case on (v_1, v_2) .

- (0,0). Here, we need to show that $(\frac{m}{r_1})^0 \Delta_1 \simeq (\frac{m}{r_2})^0 \Delta_2$, which is true.
- (0,1). To show that $(\frac{m}{r_1})^0 \Delta_1 \simeq (\frac{m}{r_2})^1 \Delta_2$, we need to ensure that $\Delta_1(y) = (\frac{m}{r_2}) \Delta_2(y)$. Yet, by hypothesis, $r_1 = r_2 k_2$ with k_2 an integer, so $m = r_1$, and thus we need to show $\Delta_1(y) = (\frac{r_1}{r_2}) \Delta_2(y) = k_2 \Delta_2(y)$, which is true by environment inclusion.
- (1,0). Idem to previous case.
- (1,1), To show that $(\frac{m}{r_1})^1 \Delta_1 \simeq (\frac{m}{r_2})^1 \Delta_2$, we need to ensure that $(\frac{m}{r_1}) \Delta_1(y) = (\frac{m}{r_2}) \Delta_2(y)$. Since $r_1 k_1 = r_2 k_2$, we have $r_i k_i = mm'$ for some m'; thus $\frac{m}{r_i} = k_i/m'$. We need to show that $(\frac{k_1}{m'}) \Delta_1(y) = (\frac{k_2}{m'}) \Delta_2(y)$, which is true by environment inclusion.

5.6 Rate inference

Rate inference is performed by first computing the local rates of the expressions E_i in the list L of signal outputs; all recursively defined signals used in E_i are gathered in a mapping D. If a rate can be successfully inferred for every expression E_i , the next step is to compute a global Δ by combining all these $\Delta_i^{v_i}$ environments. At the end of this process, one compute a reduced rate environment Δ . The last point is then to check that all recursive signals have the same input and output rate. The rate inference algorithm is provided in Figure 5.6.

Definition 49 (Type/Rate Correctness). A list $L = \langle E_0, E_1, \dots E_{n-1} \rangle$ of n signals is type/rate correct iff there exists Γ such that, for all E_i , there exist type T_i and rate r_i such that $\Gamma \vdash E_i : \mathsf{T}_i^{r_i}$.

Theorem 50 (Rate Inference Soundness). Assume L, a list of signal expressions. If $rate_inference(L)$ returns Γ , then L is type/rate correct for this Γ .

Proof. By definition of type/rate correctness, picking $rate_inference(L)$ for Γ , one needs to show that, for all E_i , there exist a type and rate. We use Local Rate Inference, for each expression E_i , after checking that each of its conditions is valid.

The first condition is satisfied since sample type inference is performed on each E_i with the sample_type_inference algorithm (not described here). Use then the weakening typing rule, from Ω_i to Ω .

The second condition is ensure by calls to local_rate_inference.

For the third condition, for each expression E_i , using $p = \Delta(o_i)/r_i$, we see that Γ is build so that $(\Omega, p^{v_i}\Delta_i) \subset \Gamma$.

The fourth and final condition is satisfied by the final checks on Γ .

Thus, by Local Rate Inference, proper sample type $\Omega(o_i)$ and rate $\Delta(o_i)$ exist for each expression E_i . \square

Theorem 51 (Minimum Rate). The rates provided by rate_inference are minimal.

Proof. This is a direct consequence of the Local Rate Inference Integer Completeness theorem, since all k there are integers. \square

6 Related Work

As a specifically audio-oriented DSL, Faust takes its roots into at least three domains: functional languages, music languages and synchronous languages. The last two families are strongly related to clocking issues.

Music languages such as Faust or Csound [3] make a clear distinction between audio rates, the pervasive digital audio sample rate information (44 kHz or 48 kHz), and control rates (kr in Csound parlance), related to the frequency at which, for instance, user interface components are sampled. The distinction is, in fact, mostly motivated by performance issues. Our rate information provides a much more fine-grained and flexible way to handle a wide variety of rate requirements.

Regarding synchronous languages, the most relevant references are the ones related to the Synchronous Dataflow Model (see Lee et al's seminal work [10], or [1] for a more recent, parametrized variant). In fact, our work can be seen as both (1) a reframing of the solving of "balance equations" in SDF [11] in the framework of annotated type systems [12] and (2) an extension of this scheme to rational rates. Contrarily to Lee et al's global, integer matrix-based version, our rate algorithm is defined by induction on the syntax of expressions, allowing for the early and precise detection of rate inconsistencies and type theoretic-like correctness proofs. Our technique can also handle explicit rate and type constraints on input-output signals; in particular, typical audio environments expect them to carry scalar values, with no buffering required and fixed rates. More generally, our type and

rate scheme is intended to include more involved typing and rational rating conditions (see Section 7). We believe that our static semantics approach, complimentary to the one usually adopted in the literature, is thus quite flexible.

Moving to other synchronous languages such as Lustre [4], Signal [2] or Lucid Synchrone [5], to mention a few, Faust does not attempt to provide the wide spectrum of clocking and data manipulation specifications present in these general-purpose synchronous languages. The emphasis is, as presented in the introduction, to match audio DSP features and their associated hard real-time, efficiency requirements. If our rational model for rates can be seen, in some sense, as a special case of the more abstract clocking mechanisms provided in these frameworks, i.e., "clocks as abstract types" [6] or integer clocks [7], we believe that the tight intertwining of our rate model and efficient inference algorithm will provide value to Faust users.

Even though some papers on type-based clock mechanisms mention explicit rate inference algorithms, most authors limit their covering of this topic to a few comments about Hindley-Milner-based schemes. Yet, interestingly, in [14], a more precise description of a clock inference system is provided. In some sense, our usage of scalability parameters can be seen as a way of handling the equivalent of "rate schemes" within the rate inference algorithm itself. But, in addition to the usual structural type information found in Hindley-Milner systems, our problem also addresses the richer algebra of rate annotations.

7 Future work

The typing rules and inference of Sections 4 and 5 are probably too strict to be of real practical interest. In particular, constant signals, for instance numbers, have to be up-sampled to be used in any expression of rate r>1, which is very inconvenient. In this section we propose possible future work related to relaxing the typing and rate rules, and mention the probable impact on the rate inference process.

One possible evolution of the typing rules is to accept to combine signals of different rates provided one rate is a multiple of the other. This can done with the introduction of a single *Rate coercion* rule, as follows, assuming $n \in \mathbb{N}^*$.

$$\frac{\Gamma \vdash E : \mathsf{T}^r}{\Gamma \vdash E : \mathsf{T}^{nr}}$$
 (Rate coercion)

All equations $r_1 = r_2$ that appeared in the strict rate inference algorithm, and had to be enforced via unification, have, in the relaxed rate inference

algorithm, to be replaced by appropriate parametrized equalities of the form $n_1r_1 = n_2r_2$. Note that the introduction of the (Rate coercion) rule is equivalent to adding implicit up sampling operations in the language, thus allowing, in theory, to get rid of the explicit (Upsampling) rule. We suggest to keep it nonetheless, if only for documentation purposes.

Another possibility would be to add an explicit subrating rule such as

$$\frac{\Gamma \vdash E_i : \mathsf{T}_i^{r_i} \quad T^r = \mathsf{T}_1^{r_1} \sqcup \mathsf{T}_2^{r_2}}{\Gamma \vdash E_1 \star E_2 : T^r}$$
 (Subrating)

which would allow subrated expressions to be passed to primitive operations. We introduce here a natural extension of the \sqcup relation over sample types with

$$\mathsf{T}_1^{r_1} \sqcup \mathsf{T}_2^{r_2} = (\mathsf{T}_1 \sqcup \mathsf{T}_2)^{\max(r_1, r_2)}, \text{ whenever } \min(r_{1,2}) | \max(r_1, r_2).$$

The subtle difference between the two approaches is that, for instance, the constant signal 10 becomes a signal with multiple rates in the first case, while, with the second approach, it is the flexibility of the subrating rule that allows to pass 10 (with its rate of 1) to an operator where a signal of a different rate, 2 say, is expected, as would be the case in an expression such as $10 + 7 \uparrow^2$. Referential transparency issues, and more experiments, can help decide which approach is best.

More unusual, and intriguing, would be to allow some sort of "contravariant" subrating on constant expressions. For instance, when connecting a constant signal K of value 10 at Rate 1 to a slow-going signal expression S (for instance a slider enabling some sort of user interfacing at Rate 1/100), it would interesting to allow K to be deemed equivalent rate-wise to this slower signal (note this is going the opposite way of the previous proposals, which would have forced S to go as fast as K, i.e., adopt a rate of 1). This makes sense since our knowledge of the constancy of K makes it amenable to a slower rate without loss of information. Moreover, this information is explicitly present with our type system, K having the type $\inf[10,10]^1$ (and this behavior would be generalized automatically to all expressions proven constant by the typechecker).

Finally, we are envisioning the possibility of adding rate constraints explicitly, either at the language level or within the embedding sound architecture, for instance to enforce a particular I/O rate, required by the outside world (e.g., the fact that a particular rate must be an integer, say 44kHz). The best way of doing so is also a matter of more experimenting, at the language-design and usage levels.

8 Conclusion

We show in this paper how the Faust digital audio processing language, traditionally based on scalar monorate signals, can be extended to handle multi-dimensional multi-rate signals. Specifically, we provide a formal definition of a new Intermediate Representation for Faust extended to enable the handling of the multi-rate framework proposed in [8]. We show how such signals can be formally defined on a rational model of its clocking mechanism.

On the practical side, we designed a new (type and) multirate inference algorithm, for which both soundness and (relative) completeness theorems are specified and proven. A prototype implementation of this algorithm in the Faust compiler static semantics phase, in a experimental multi-rate version of Faust, is underway.

Acknowledgments

Part of this project was funded by the ANR FEEVER project.

References

- [1] Vagelis Bebelis, Pascal Fradet, Alain Girault, and Bruno Lavigueur. Bpdf: A statically analyzable dataflow model with integer and boolean parameters. In *Proceedings of the Eleventh ACM International Conference on Embedded Software*, EMSOFT '13, pages 3:1–3:10, Piscataway, NJ, USA, 2013. IEEE Press.
- [2] Albert Benveniste, Paul Le Guernic, and Christian Jacquemot. Synchronous programming with events and relations: the Signal language and its semantics. *Science of Computer Programming*, 16(2):103 149, 1991.
- [3] R.C. Boulanger. The Csound Book: Perspectives in Software Synthesis, Sound Design, Signal Processing, and Programming. The Csound Book: Perspectives in Software Synthesis, Sound Design, Signal Processing, and Programming. MIT Press, 2000.
- [4] P. Caspi, D. Pilaud, N. Halbwachs, and J. A. Plaice. Lustre: A declarative language for real-time programming. In Proceedings of the 14th ACM SIGACT-SIGPLAN Symposium on Principles of Programming Languages, POPL '87, pages 178–188, New York, NY, USA, 1987. ACM.

- [5] Paul Caspi, Grégoire Hamon, and Marc Pouzet. Lucid synchrone: un langage pour la programmation des systèmes réactifs. In *Systèmes temps réel*. Lavoisier, 2007.
- [6] Jean-Louis Colaço and Marc Pouzet. Embedded Software: Third International Conference, EMSOFT 2003, Philadelphia, PA, USA, October 13-15, 2003. Proceedings, chapter Clocks as First Class Abstract Types, pages 134-155. Springer Berlin Heidelberg, Berlin, Heidelberg, 2003.
- [7] A. Guatto. A Synchronous Functional Language with Integer Clocks. PhD thesis, Université de recherche PSL, France, 2016.
- [8] Pierre Jouvelot and Yann Orlarey. Dependent vector types for data structuring in multirate Faust. *Comput. Lang. Syst. Struct.*, 37(3):113–131, July 2011.
- [9] S. C. Kleene. General recursive functions of natural numbers. *Mathematische Annalen*, 112(1):727–742, 1936.
- [10] E. A. Lee and D. G. Messerschmitt. Synchronous data flow. *Proceedings of the IEEE*, 75(9):1235–1245, Sept 1987.
- [11] Edward Ashford Lee and David G. Messerschmitt. Static scheduling of synchronous data flow programs for digital signal processing. *IEEE Trans. Comput.*, 36(1):24–35, January 1987.
- [12] Flemming Nielson. Annotated type and effect systems. *ACM Comput. Surv.*, 28(2):344–345, June 1996.
- [13] Y. Orlarey, D. Fober, and S. Letz. Syntactical and semantical aspects of Faust. *Soft Comput.*, 8(9):623–632, September 2004.
- [14] J. P. Talpin and S. K. Shukla. Automated clock inference for stream function-based system level specifications. In *Tenth IEEE International High-Level Design Validation and Test Workshop*, 2005., pages 63–70, Nov 2005.
- [15] Rina Zazkis and Jeffrey Truman. From trigonometry to number theory and back: Extending lcm to rational numbers. *Digital Experiences in Mathematics Education*, 1(1):79–86, 2015.

```
rate_inference(L):
%-- Input: List L of n signal outputs E_i.
%-- Output: Typing environment \Gamma
                  (with o_i bound to the type/rate of E_i)
D = mapping_for_recursive_signals(L);
%-- Infer types and local rates
for each E_i in {\cal L}
      (\Omega_i, \mathsf{T}_i) = sample_type_inference((E_i, D));
      (\Delta_i^{v_i}, r_i) = local_rate_inference((E_i, \Omega_i));
%-- Compute the global sample type environment
\Omega = \bigcup_{i=0}^{n-1} \Omega_i [o_i \to \mathsf{T}_i];
%-- Compute the global rate environment
Rs = \bigcup_{i=0}^{n-1} \{ \Delta_i [o_i \to r_i]^{v_i} \};
while there exist intersecting \mathit{R}_1 and \mathit{R}_2 in \mathit{R}s
     Rs = Rs \cup \{R_1 + R_2\} - \{R_1, R_2\};
\Delta = \bigcup_{R \in Rs} R;
%-- Build the global signal type environment
\Gamma = [];
for each x in Dom(\Delta)
     \Gamma = \Gamma[x \to \Omega(x)^{\Delta(x)}];
%-- Check recursive signals
for each X in \mathrm{Dom}(D)
      for each i from 0 to length(D(X))-1
           \mathsf{T}_i^{r_i} = \mathsf{type\_and\_rate\_check}(\Gamma, (\pi_i(D(X)), D));
            check (\mathsf{T}_i^{r_i} = \Gamma(\pi_i(X)));
return \Gamma;
end
```

Figure 6: The rate_inference signal rate inference algorithm